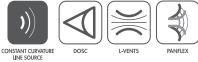
A 15i FOCUS MEDIUM THROW LINE SOURCE







A15i Focus is the installation version of the A15 Focus, designed for medium throw installation applications. A15i Focus shares identical sonic performance with its touring counterpart but features a sleeker design and streamlined mounting hardware for greater integration.

With a tightly-controlled 10° enclosure coverage, the passive A15i Focus boasts an impressive output of 144 dB and ensures projection up to 45 m. Panflex allows users to adapt directivity to the audience geometry and ensures exceptional frequency response stability.

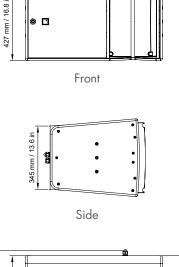
Combinations of A15i Focus and A15i Wide can be flown or stacked to form a vertical line source. A15i Focus can also be used individually as a configurable directivity point source for front fill or delay where narrow coverage is required.

A15i Focus provides the low frequency contour of a large concert system and KS21i subwoofer further reinforces the contour and extends the bandwidth to 29 Hz.

A15i Focus is a discreet, powerful and versatile solution with a wide range of install-specific accessories to facilitate any integration scenario in large theaters, houses of worship, clubs, convention centers and sports venues.

SPECIFICATIONS

Description	2-way passive constant curvature WST 10°, amplified by LA2Xi² / LA4X / LA8 / LA12X		752 mm / 29.6 in
Usable bandwidth (-10 dB)	41 Hz - 20 kHz ([A15])		5
Maximum SPL ^{1,2}	144 dB ([A15])		
Nominal directivity	Enclosure: 10° L-Fins: 70° / 110° symmetric or 90° asymmetric	427 mn	
Transducers	LF: 1 × 15″ cone driver HF: 1 × 3″ diaphragm neodymium compression driver	- <u> </u>	Front
Acoustical load	LF: bass-reflex, L-Vents HF: DOSC waveguide, L-Fins	-	
Nominal impedance	8 Ω	-	5
Connectors	4-point terminal block with push-in connection Connector sealing plate with cable gland	-	345 mm / 13.6 in 13.6 in 13.6 in 13.6 in
Rigging and handling	external rigging kits M6 inserts for rigging plates and accessories M8 inserts for A-U15i	-	345 m
Safety	1 DIN580-compatible M8 threaded insert	-	Side
Weight (net)	32 kg / 71 lb	-	
Cabinet	Premium grade Baltic beech and birch plywood	· • •	I
Front	Coated steel grill Acoustically neutral 3D fabric		
Finish	Dark grey brown Pantone 426 C Pure white RAL 9010 Custom RAL code on special order	516 mm / 20.3 in 490 mm / 19.3 in	
IP	IP55	-	ŀ



Тор

¹ Peak level at 1 m under free field conditions using pink noise with crest factor 4 (preset specified in brackets).

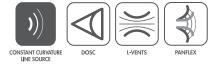
² For Max SPL values using LA2Xi, refer to LA2Xi system specification sheet.

522 mm / 20.6 in

A 15 i WIDE MEDIUM THROW LINE SOURCE







SPECIFICATIONS

A15i Wide is the installation version of the A15i Wide, designed for medium throw installation applications. A15i Wide shares identical sonic performance with its touring counterpart but features a sleeker design and streamlined mounting hardware for greater integration.

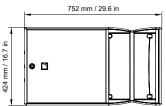
The 30° enclosure of A15i Wide enables a compact array to provide expansive coverage while preserving sightlines. Panflex allows users to adapt directivity to the audience geometry and ensures exceptional frequency response stability.

Combinations of A15i Wide and A15i Focus can be flown or stacked to form a vertical line source. A15i Wide can also be used individually as a configurable directivity point source for various applications from mains to fills and delays.

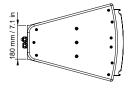
A15i Wide deploys radially to offer broad horizontal coverage, particularly suited as mains or center cluster. A15i Wide provides the low frequency contour of a large concert system and KS21i subwoofer further reinforces the contour and extends the bandwidth to 29 Hz.

A15i Wide is a discreet, powerful and versatile solution with a wide range of install-specific accessories to facilitate any integration scenario in large theaters, houses of worship, clubs, convention centers and sports venues.

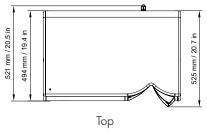
Description	2-way passive constant curvature WST 30°, amplified by LA2Xi ² / LA4X / LA8 / LA12X		-	
Usable bandwidth (-10 dB)	42 Hz - 20 kHz ([A15])		7 in	
Maximum SPL ^{1,2}	141 dB ([A15])		n / 16.	
Nominal directivity	Enclosure: 30° LFins: 70° / 110° symmetric or 90° asymmetric		424 mm / 16.7 in	
Transducers	LF: 1 × 15" cone driver HF: 1 × 3" diaphragm neodymium compression driver		1	
Acoustical load	LF: bass-reflex, L-Vents HF: DOSC waveguide, L-Fins			
Nominal impedance	8 Ω			
Connectors	4-point terminal block with push-in connection Connector sealing plate with cable gland			
Rigging and handling	external rigging kits M6 inserts for rigging plates and accessories M8 inserts for A-U15i	•		
Safety	1 DIN580-compatible M8 threaded insert			
Weight (net)	29 kg / 64 lb			
Cabinet	Premium grade Baltic beech and birch plywood		T	_
Front	Coated steel grill Acoustically neutral 3D fabric		9.4 in	
Finish	Dark grey brown Pantone 426 C Pure white RAL 9010 Custom RAL code on special order	521 mm / 20.5 in	494 mm / 19.4 in	
IP	IP55	· _	ļ	



Front



Side



¹ Peak level at 1 m under free field conditions using pink noise with crest factor 4 (preset specified in brackets).

² For Max SPL values using LA2Xi, refer to LA2Xi system specification sheet.