SYSTEM

VLAi SERIES VLA901Hi

High Power Large Venue 3-Way Short-Throw Full-Range Line-Array Loudspeaker with 2 x 15"

TECHNICAL SPECIFICATIONS

Frequency Range (-10 dB)1: 41 - 20kHz Frequency Range (-6 dB)1: 45 - 19.5kHz Frequency Range(-3 dB)1: 50 - 19.2kHz

Coverage Pattern

90° Nominal (400 - 16kHz) Horizontal:

Varies with Array size and configuration Vertical:

System Sensitivity (2.83V @ 1m)

LF (2.83V @ 1m / 1W @ 1m)2: 98dB/96dB MF (2.83V @ 1m / 1W @ 1m)2: 102dB/102dB HF (2.83V @ 1m / 1W @ 1m)2: 110db/107dB

System Impedance

LF: 4 ohms MF: 8 ohms HF: 4 ohms

System Power Rating

1000W/1300W LF (100hrs/2hrs)3:

MF4: 550W/750W HF4: 300W/350W

Maximum Peak Output:

System5: 149.6 dB SPL LF5: 136.1 dB SPL MF5: 146.0 dB SPL 142.5 dB SPL

System Processing

External Tri-Amp Crossover: Crossover Frequencies6: 250 Hz, 1.7kHz

Recommended Processing: Custom DSP Processing (IIR and FIR) for Crown ITHD, IT4x3500HD and DCiN, and DCi-DA

TRANDUCERS

Low Frequency: 2 x JBL 2265H, 15 inch diameter, dual 3 inch diameter voice coil, Neodymium Differential Drive Mid Frequency: 4 x JBL 2169H 8 inch diameter, dual 3 inch diameter voice coil, Neodymium Differential Drive High Frequency: 6 x JBL 2432H 1.5 inch exit compression driver, 3 inch voice coil

Transducer Power Rating

LF7 1400W/1700W MF8: 500W HF8: 250W

PHYSICAL

Standard finish and optional weather resitant versions (-WRC and -WRX) available Finish Standard: Black Duraflex finish. White (-WH) available upon request. Covered/Protected outdoor environments, thick gray Duraflex, stainless steel hardware. White and Black available (-WH, -BK) WRC: WRX: Direct exposure or extreme environments, gray fiberglass, stainless steel hardware. White and Black available (-WH, -BK) Grill

Rectangular 18mm and 16mm (5/8 in) exterior grade Baltic birch plywood

Standard:

Enclosure:

Powder coated 14 gauge perforated steel with cloth backing

Barrier strip for #6 spade lug, including gland nut and cover plate.

WRC/WRX: Three layer powder coated 16 gauge perforated stainless steel with cloth backing and stainless steel mesh.

Environmental IP Rating

Input Connectors:

WRC: IP56 WRX:

16 points (4 top and bottom, 4 each side), threaded M10. Suspension WRC/WRX: Additional sealing neoprene stainless steel washers

Dimensions (H x W x D): 529 x 1347 x 635 mm (20.8 x 53.0 x 25.0 in)

> Weight: 107.3 kg (236 lbs)

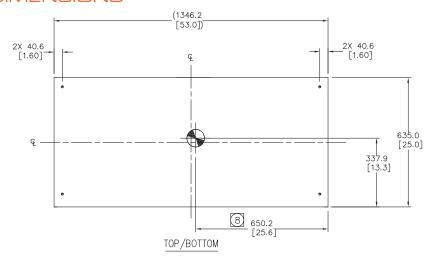
- With recommended flat preset
- With recommended lat preset
 RMS, unweighted SPL, measured under full-space conditions, normalized to 1m using broadband pink noise with a 12dB crest factor, without DSP processing.
 IEC shaped pink noise, 6dB crest factor, based on nominal impedance, 100 hrs / 2 hrs
 IEC shaped pink noise, 6dB crest factor, based on nominal impedance, 100 hrs
 Peak, unweighted SPL, mesaured under full-space conditions, normalized to 1 meter using broadband pink noise with a 12dB crest factor and flat preset

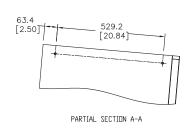
- 6. With recommended processing
- AES: Decade of pink noise, 6dB crest factor, based on minimum impedance, 100 hrs / 2 hrs AES: Decade of pink noise, 6dB crest factor, based on minimum impedance, 100 hrs
- 9. For ordering refer to WRC & WRX Configuration document.

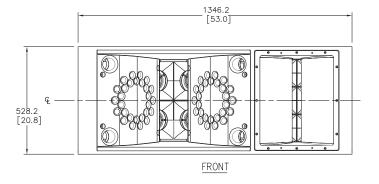
JBL continually engages in research related to product improvement. Some materials, production methods and design refinements are introduced into existing products without notice as a routine expression of that philosophy. For this reason, any current JBL product may differ in some respect from its published description, but will always equal or exceed the original design specifications unless otherwise stated.

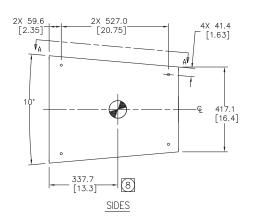


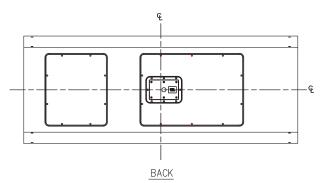
DIMENSIONS











- 1. COMPONENTS: LF- 2X 2265HPL : MF- 4X 2169H : HF- 6X 2432H
- 2. INPUT CONNECTORS: BARRIER STRIP TERMINAL (FOR #6 SPADE LUGS)
- 3. GRILLE 16GA, STANDARD VERSION: COLD ROLLED STEEL WITH CLOTH BACKING
 WEATHER RESISTANT VERSIONS (WRX, WRC): STAINLESS STEEL WITH CLOTH AND STAINLESS STEEL MESH BACKING
- 4. MATERIALS: EXTERIOR GRADE BIRCH PLYWOOD
- 5. FINISH: STANDARD VERSION: BLACK DURAFLEX, WHITE AND GRAY AVAILABLE
 WEATHER RESISTANT VERSION (WRC): GRAY DURAFLEX, BLACK AND WHITE AVAILABLE; INTERIOR WOOD SEALER
 EXTREME WEATHER RESISTANT VERSION (WRX): GRAY FIBERGLASS COATING, BLACK AND WHITE AVAILABLE; INTERIOR GELCOAT SEALER
- 6. SUSPENSION POINTS: 16 TOTAL, 4 EA TOP & 4 EA BOTTOM, 4 EA LEFT SIDE, 4 EA RIGHT SIDE; M10 THREADED PATTERN
- 7. WEIGHT: 107.3 Kg (236 LBS)
- (8) CENTER OF GRAVITY (CG) LOCATION AS INDICATED ON DRAWING
- 9. ALL DIMENSIONS ARE FOR STANDARD VERSION ENCLOSURE, FOR WEATHER RESISTANT VERSIONS (WRC, WRX) ADD 0.060" (1.5MM) ADDITIONAL COATING THICKNESS
- 10. STAINLESS STEEL HARDWARE ON WEATHER RESISTANT VERSIONS (WRC, WRX)

NOTES: (UNLESS OTHERWISE SPECIFIED)